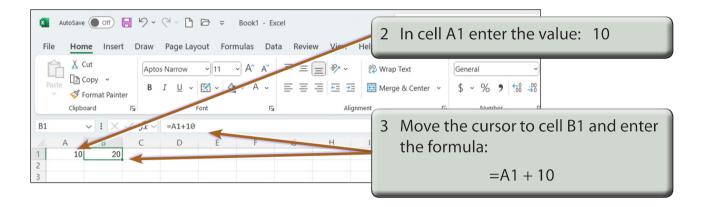
Copying Cell Data

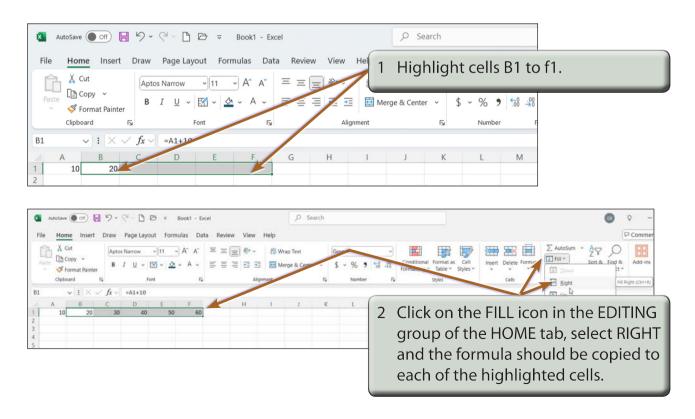
In this chapter you will learn about COPYING which is one of Microsoft Excel's most useful features. It allows you to enter a formula, label or value once and copy the cell contents to as many other cells as required.

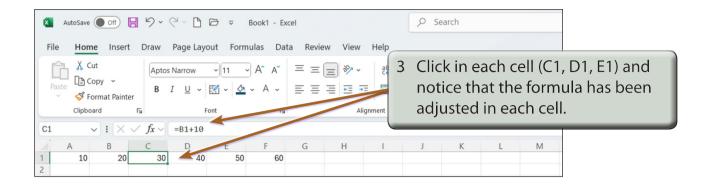
1 Load Microsoft Excel or close the current file and start a NEW BLANK WORKBOOK.



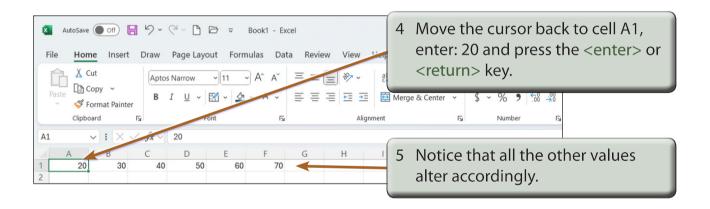
Fill Right

Suppose that we want a similar formula in the next 4 cells. Instead of having to go to each cell in turn and entering the formula, Excel provides you with a short cut.



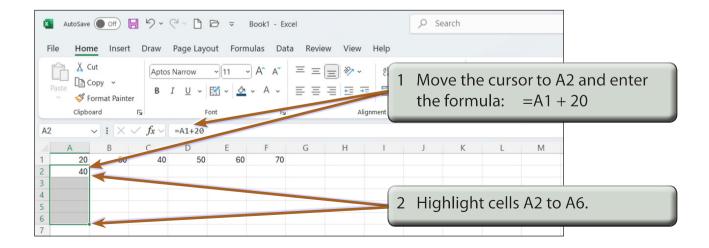


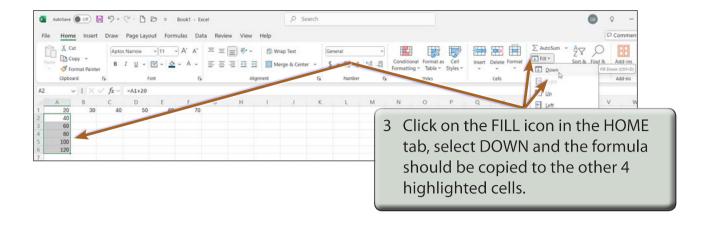
NOTE: This is called RELATIVE COPYING and it means that the structure of the formula is copied; that is, one column back in the same row plus 10.

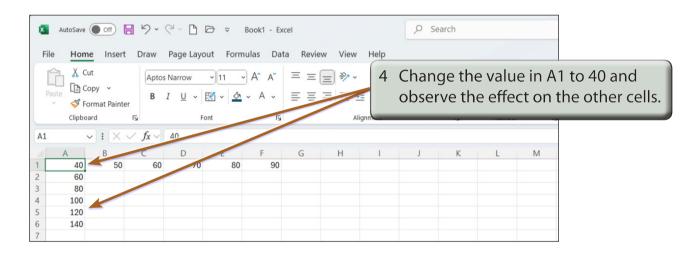


Fill Down

You can also fill cells down.







Autofill

AUTOFILL enables you to fill cells by simply dragging a 'handle'.

